
## Fiscal Year 2024 Budget Hearing

### MAY 30, 2023



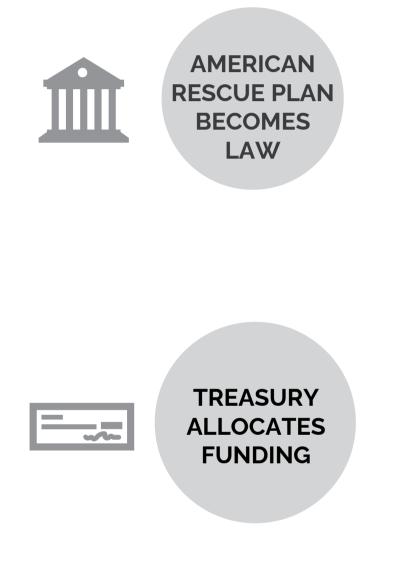








# Background on the American Rescue Plan Act



President Biden signed the \$1.9 trillion American Rescue Plan Act (ARPA) into law on March 11, 2021. The U.S. Department of Treasury launched State and Local Fiscal Recovery Funds (SLFRF) which provides millions of dollars to state, local and tribal governments to respond to the COVID-19 pandemic.

- Interim Final Rule issued on May 17, 2021
- Final Rule issued on January 6, 2022

The U.S. Department of Treasury allocated \$641 million to the City of Baltimore and released guidance related to the use of funds. By law, **all funds must be committed by December 31, 2024, and fully expended by December 31, 2026.** 



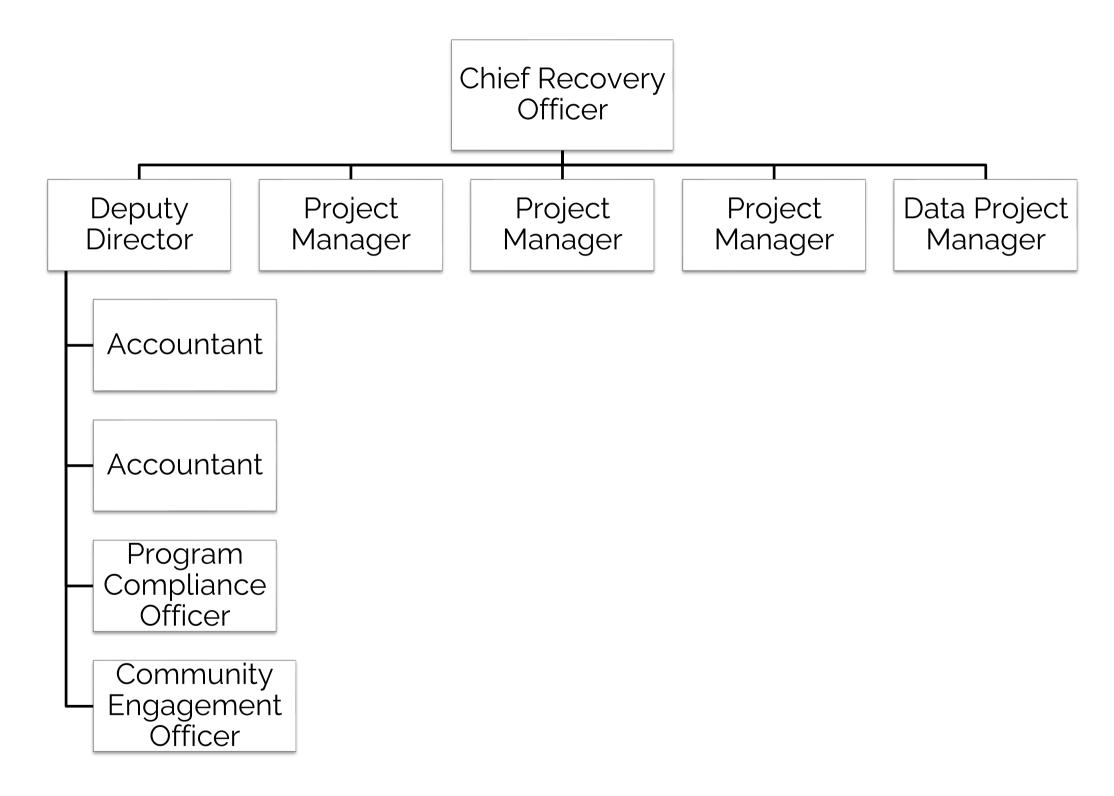
Mayor Brandon M. Scott established the Mayor's Office of Recovery Programs to oversee the use of funds and maximize impact for Baltimore residents.



## **Recovery Office Structure**

• • • • •

- Organizational structure: 10 FTEs
- 1 vacancy as of May 30, 2023





## **Roles and Responsibilities**

 $\bullet \bullet \bullet \bullet \bullet$ 







#### Agency

**Lead**. Plan, implement, and complete initiatives as budgeted and planned, engaging partner organizations as needed.

**Partner**. Collect and monitor financial and performance data, including that of subrecipients.

**Partner**. Engage with the Recovery Office, agencies, and City leadership.

#### **Recovery Office**

**Support**. Track progress of funded projects and help address risks and barriers in project execution.

**Partner**. Report accurate financial and performance data to Treasury, monitor performance, and expenditures.

**Partner.** Increase communication across city agencies, quasi-government agencies, and nonprofits.



## **ARPA Dashboard**





🛠 Website 🔟 Instagram 🏾 🞔 Twitter

### **ARPA Reporting Center**

Data Dashboard



The 2021 American Rescue Plan Act (ARPA) provided \$641 million to the City of Baltimore through the State and Local Fiscal Recovery Fund in response to the COVID-19 public health emergency and its negative economic impacts. The Mayor's Office of Recovery Programs was established to administer all aspects of ARPA funding and regularly reporting to the US Department of Treasury.

The Mayor's Office of Recovery Programs created this dashboard to share details regarding proposals submitted for funding, funded projects, and project performance. Please note, data contained in this dashboard differs from that reported to the Department of Treasury, as more technical and nuanced data are required for federal reporting. This dashboard includes information on funding proposals and funding allocations categorized by topical area to make it more user-friendly to the public. Data is updated regularly and is subject to change. If you have any questions regarding this information please email ARPdata@baltimorecity.gov.

#### The following information was updated May 01, 2023

**Commitments & Spending Project Performance** Proposals

#### https://arp.baltimorecity.gov/dashboard

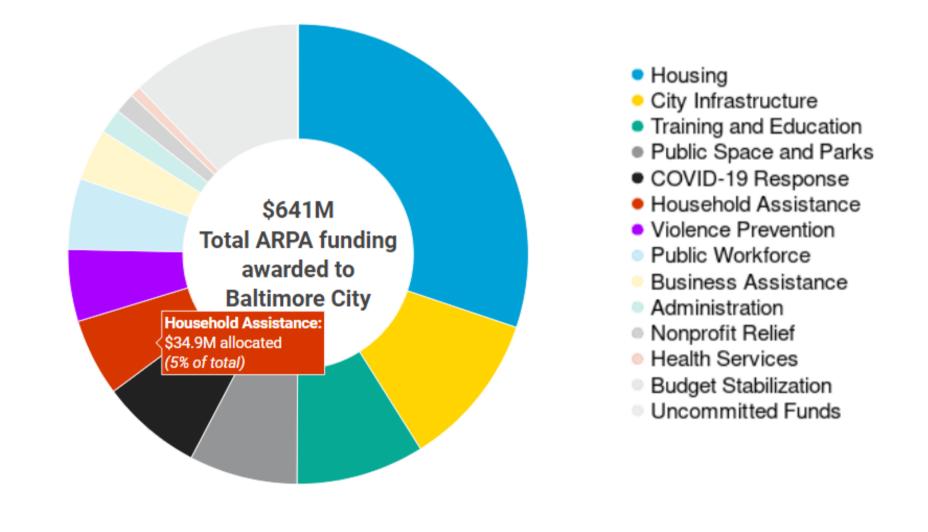
- Proposal information by entity  $\bullet$ type
- Commitments and expenditures ulletby topic area
- Project progress ullet



## **ARPA Dashboard**

#### Funding commitments as proportion of ARPA funding

Hover over chart slices to see commitments for each category and click to see category details.



Built and managed by the Mayor's Office of Recovery Programs

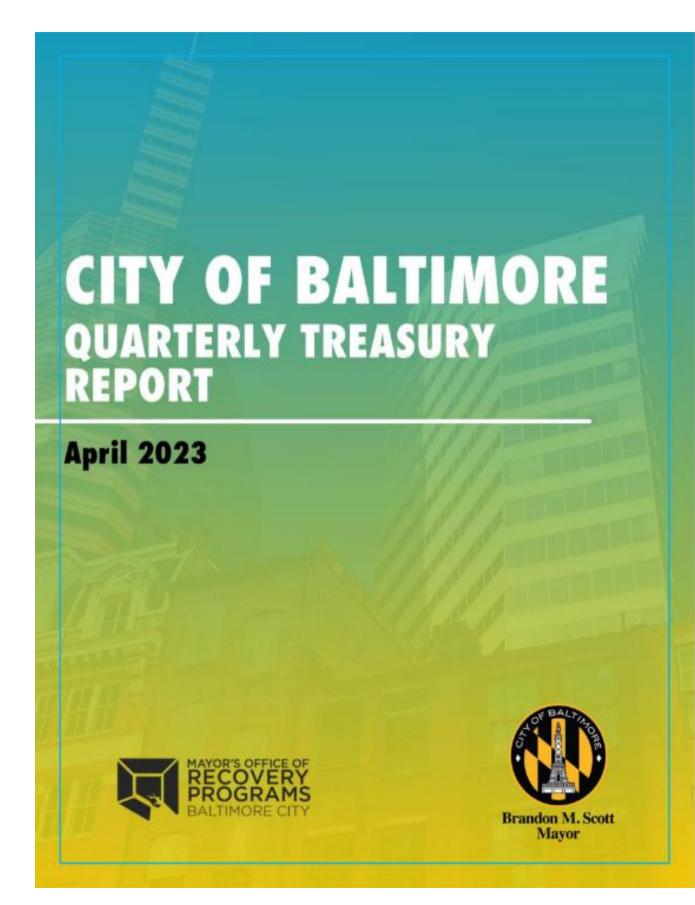


		itrastructure i ra	aining and Educa	uon
e	Househol	d Assistance		
	\$34.9M co	ommitted to date		
	24% has been s	pent through March 2023		
	Results include City Agenc	ies, Quasi-Govt Agencies, & Nonprofits		
ubli <sub>'H</sub>	lousehold Assistance' currently includes th	ese funding topics:	а	nce
	Cash or In-Kind Assistance			
	Child Care Food Assistance Programs			
0	rganizations currently funded to address th	his topic:		
	Baltimore Bikur Cholim			
	Baltimore City Dept of Planning (DOP) Baltimore City Health Department (BCHD)			
	Black Yield Institute			
	Black Yield Institute CASH Campaign of Maryland (CASH Campaign)			
Ŀ	Black Yield Institute CASH Campaign of Maryland (CASH Campaign) Family League of Baltimore (Family League)			
L	Black Yield Institute CASH Campaign of Maryland (CASH Campaign)			
Vio Br	Black Yield Institute CASH Campaign of Maryland (CASH Campaign) Family League of Baltimore (Family League)	penditures	n	nce
Vio Br	Black Yield Institute CASH Campaign of Maryland (CASH Campaign) Family League of Baltimore (Family League) Leadenhall Baptist Church	Denditures Funding Recipient	n Committed Amount	nce
Vio Br	Black Yield Institute CASH Campaign of Maryland (CASH Campaign) Family League of Baltimore (Family League) Leadenhall Baptist Church reakdown of current commitments and exp		Committed	nce
Vio Br	Black Yield Institute CASH Campaign of Maryland (CASH Campaign) Family League of Baltimore (Family League) Leadenhall Baptist Church reakdown of current commitments and exp Commitment Description	Funding Recipient	Committed Amount	nce
Vio Br	Black Yield Institute CASH Campaign of Maryland (CASH Campaign) Family League of Baltimore (Family League) Leadenhall Baptist Church reakdown of current commitments and exp Commitment Description Food Insecurity	Funding Recipient BCHD	Committed Amount \$15.6M	nce
Vio Br	Black Yield Institute CASH Campaign of Maryland (CASH Campaign) Family League of Baltimore (Family League) Leadenhall Baptist Church reakdown of current commitments and exp Commitment Description Food Insecurity Food Insecurity	Funding Recipient BCHD DOP	Committed Amount \$15.6M \$11.1M	nce
Vio Br	Black Yield Institute CASH Campaign of Maryland (CASH Campaign) Family League of Baltimore (Family League) Leadenhall Baptist Church reakdown of current commitments and exp Commitment Description Food Insecurity Food Insecurity Guaranteed Income Payments	Funding Recipient BCHD DOP CASH Campaign	Committed Amount \$15.6M \$11.1M \$4.8M	nce
Vio Br	Black Yield Institute CASH Campaign of Maryland (CASH Campaign) Family League of Baltimore (Family League) Leadenhall Baptist Church reakdown of current commitments and exp Commitment Description Food Insecurity Food Insecurity Food Insecurity Guaranteed Income Payments Relief Grants to Child Care Centers South Baltimore Community Food	Funding Recipient BCHD DOP CASH Campaign Family League	Committed Amount \$15.6M \$11.1M \$4.8M \$2M	ice
Vio Br	Black Yield Institute CASH Campaign of Maryland (CASH Campaign) Family League of Baltimore (Family League) Leadenhall Baptist Church reakdown of current commitments and exp Commitment Description Food Insecurity Food Insecurity Food Insecurity Guaranteed Income Payments Relief Grants to Child Care Centers South Baltimore Community Food Sovereignty Strategy	Funding Recipient BCHD DOP CASH Campaign Family League Black Yield Institute	Committed Amount \$15.6M \$11.1M \$4.8M \$2M \$1M	ice
Vio Br	Black Yield Institute CASH Campaign of Maryland (CASH Campaign) Family League of Baltimore (Family League) Leadenhall Baptist Church reakdown of current commitments and exp Commitment Description Food Insecurity Food Insecurity Food Insecurity Guaranteed Income Payments Relief Grants to Child Care Centers South Baltimore Community Food Sovereignty Strategy Response to COVID and Health Needs Pantry Project	Funding Recipient BCHD DOP CASH Campaign Family League Black Yield Institute Baltimore Bikur Cholim	Committed Amount S15.6M S11.1M S4.8M S2M S1M S0.3M	nce
Vio Br	Black Yield Institute CASH Campaign of Maryland (CASH Campaign) Family League of Baltimore (Family League) Leadenhall Baptist Church reakdown of current commitments and exp Commitment Description Food Insecurity Food Insecurity Food Insecurity Guaranteed Income Payments Relief Grants to Child Care Centers South Baltimore Community Food Sovereignty Strategy Response to COVID and Health Needs Pantry Project	Funding Recipient BCHD DOP CASH Campaign Family League Black Yield Institute Baltimore Bikur Cholim Leadenhall Baptist Church	Committed Amount S15.6M S11.1M S4.8M S2M S1M S0.3M	nce
Vio Br	Black Yield Institute CASH Campaign of Maryland (CASH Campaign) Family League of Baltimore (Family League) Leadenhall Baptist Church reakdown of current commitments and exp Commitment Description Food Insecurity Food Insecurity Food Insecurity Guaranteed Income Payments Relief Grants to Child Care Centers South Baltimore Community Food Sovereignty Strategy Response to COVID and Health Needs Pantry Project	Funding Recipient BCHD DOP CASH Campaign Family League Black Yield Institute Baltimore Bikur Cholim Leadenhall Baptist Church	Committed Amount S15.6M S11.1M S4.8M S2M S1M S0.3M	nce



## **ARPA Treasury Report**

#### $\bullet \quad \bullet \quad \bullet \quad \bullet \quad \bullet$



### **Quarterly** Treasury Report

- Available on ARPA website
- Submitted quarterly and annually
- Reviews obligations and expenditures
- Project information as reported to Treasury



## **ARPA Council Report**

#### $\bullet \quad \bullet \quad \bullet \quad \bullet \quad \bullet$




### Monthly Council Report

- Submitted monthly
- Available on ARPA website
- Reviews Commitments and expenditures
- Narratives on project progress



# Fiscal Year 2024 Budget





## **Financial Terminology**

#### 



### Commitment

### Obligation

## Expenditure

#### **Description**

#### Total investment across all fiscal

years. Fully executed agreement with an agency and/or a formal public announcement including the total investment.

### Budgeted amount for a specific fiscal

year as included in the executed agreement and reported to the U.S. Treasury.

#### Amount charged to ARPA accounts.

Funding has moved to organization. Amount reported to treasury.

#### Example

MOED will receive \$30M for workforce development

Of the \$30M committed, \$3.7M budgeted for FY 2022.

MOED spent \$305K through April 2022 as charged to ARPA accounts.



# **Approach to Budgeting and Monitoring**

Budgets are based on agency estimates of project delivery • More aligned to capital budgets

- Funds are obligated each fiscal year, but unexpended funds roll over each fiscal year until fully Ο expended
- Consistent monitoring of expenditures against obligations
- Focus in FY24

- Continue monitoring project implementation for all funded organizations 0
- Provide technical assistance to funded organizations, such as guidance on compliance with Ο applicable federal regulations
- Modify project budgets as needs arise and economic conditions change to ensure all funds will be Ο obligated and expended by the statutory deadlines



### **Recovery Office Budget Overview - FY24 Mayor's Office of Recovery Programs**

- A total of 88 grants across 70 organizations have been issued since the inception of the Recovery Office
- A total of \$640.5M has been committed to various agencies and includes the administration of ARPA over multiple fiscal years and budget stabilization
- \$90.1M has been expended as of March 31, 2023
- Project budgets may be modified as needs arise and economic conditions change





### **Recovery Office Administration Overview – FY24 Mayor's Office of Recovery Programs**

- Expenditures as of March 31, 2023: \$4,745,857
- Staffing costs cover the salaries and benefits for 10 employees
- Consultants provide technical assistance on the ARPA law and applicable federal regulations, and perform monitoring and compliance activities
- Other costs include software, office supplies, funding for interns, and funding for office space

Funding A
Staffing
Consulting
Other
Total

rea	FY23	FY24
	\$1,106,220	\$1,139,407
Services	\$1,925,496	\$900,000
	\$595,062	\$913,272
	\$3,626,778	\$2,952,679



### **COVID-19 Public Health Response – FY24** Baltimore City Health Department

• • • •

### BCHD

- Expenditures as of March 31, 2023: \$9,995,956.
- The Public Health Emergency ended all FEMA reimbursement on May 11, 2023, which covered 90% of spending on all testing and vaccination expenses and staff, and PPE inventory. All other program areas were 100% charged to ARPA.
- BCHD completed RFAs for Vaccination, Communications, and IT and is actively engaged with the Bureau of Procurement for food insecurity contracts.
- BCHD has continued to ramp down contact tracing staff, who are now focused on outbreak investigations.

#### Fun

Communication Contact Tracin Food Insecurin Miscellaneous Operational So PPE Testing Vaccination Vulnerable Co **Project Total** 

nding Area	FY23	FY24
ions	508,820	508,820
ing	7,246,698	4,496,698
ity	6,207,076	3,507,076
IS	198,962	113,962
Support	1,628,149	1,585,649
	2,786,487	2,286,487
	5,006,331	2,464,487
	2,238,276	1,742,935
ommunities	424,578	424,578
	26,245,377	17,130,692



## Violence Prevention – FY24 Mayor's Office of Neighborhood Safety and Engagement

- Expenditures as of March 31, 2023: \$3,013,932.
- To date, MONSE has selected 62 organizations for grants or contracts totaling \$32,188,361 (across multiple fiscal years)
- Returning Citizens Behind the Wall partnership with DPSCS and BCRP started, which will serve 500 participants annually.
- GVRS work currently covers the Western and Southwest Districts and will expand to other districts throughout the year

### Funding Ar

Administrat Community Gun Violend GVRS Tranit Neighborho Re-entry Se Victim Serv Youth and T Total

ea	FY23	FY24
tion	\$1,957,073	\$2,049,858
y Safety	\$1,500,000	\$0
се	\$7,825,000	\$7,250,000
itional Employment	\$2,500,000	\$2,500,000
oods	\$575,000	\$575,000
ervices	\$3,692,448	\$202,448
vices	\$479,540	\$479,540
Trauma	\$1,505,000	\$1,000,000
	\$20,034,061	\$14,056,846



### Job Training & Workforce Development – FY24 Mayor's Office of Employment Development

• Expenditures as of March 31, 2023: \$5,138,210

- There are 7,700 approved applicants for Summer 2023. YouthWorks Fall and Summer Internships will launch this fall
- 205 residents benefited from small business wage subsidies supported by Baltimore City ARPA funds
- 193 residents enrolled in occupational training through Train Up
- 98 residents have received subsidized employment through Hire Up

#### Fur

Administratio Hire Up Train Up YouthWorks Workforce Su **Project Total** 

nding Area	FY23	FY24
on	1,715,012	1,751,915
	2,464,785	2,586,971
	2,377,193	5,138,057
	1,195,257	600,930
upports	4,007,776	3,869,782
	11,760,023	13,947,655



## **Economic Recovery Fund – FY24** Various Fiscal Agents

- Expenditures as of March 31, 2023: \$25,000,000 (disbursed to ERF partners in FY22)
- All funds fully expended by 4 of 5 fiscal agents
- Baltimore Development Corporation
  - $\circ$  \$11.7 million disbursed to BDC
  - 221 businesses received awards in Round 1
  - o 275 business will receive awards in Round 2
  - A total of 496 businesses will receive funds totaling \$8,524,669. across both rounds.
  - \$4.85 million has been received by businesses to date

Nonprof Small B Individu Child Ca Hotel Re **Project** 

Funding Area	FY22
ofit Relief	8,300,000
Business Relief	11,700,000
ual Artists Relief	500,000
are Center Relief	2,000,000
elief	2,500,000
Total	25,000,000



### **Broadband – FY24** Mayor's Office of Broadband and Digital Equity

- Expenditures as of March 31, 2023: \$1,159,466
- 10 BCRP recreation centers have been connected to the City's broadband network using ARPA funding. 10 more remain.
- Digital Equity Fund launched in April 2023 -\$1M in the current application cycle
- Pratt Library received \$4.4M through this allocation for digital equity initiatives
- Bmore Connected launched this month
- The Phase II project plan and budget are being reviewed and will be released by Fall 2023

Fu

Broadband -Equity Fund Broadband -Pratt Library **Project Total** 

Inding Area	FY23	FY24
Phase I	3,770,048	453,164
	1,541,490	1,733,510
Phase II	0	0
1	0	0
	5,311,538	2,186,674



## Recreation & Parks – FY24

**Department of Recreation and Parks** 

• • • • •

- Expenditures as of March 31, 2023: \$144,474
- Project Overview 35 Total
  - 7 Athletic Courts
  - 20 Playgrounds
  - 3 Pools
  - 3 Rec Centers
  - 2 Trails
- Construction has started on some Athletic Courts, and Requisitions to order playground equipment have been created
- Pool and Rec Center projects are in design, with 2 pools ready to bid for construction.

Fu

Administration Athletic Court Contingency Playgrounds Pools Recreation Co Trails **Project Total** 

nding Area	FY23	FY24
on	681,417	684,417
rts	2,197,684	0
,	4,223	0
	5,050,000	0
	9,950,000	0
Centers	19,875,000	0
	1,000,000	0
	38,758,324	684,417



### **Guaranteed Income Pilot – FY24 CASH Campaign of Maryland, Inc**

- Expenditures as of March 31, 2023: \$2.400,000 (disbursed to CASH Campaign)
- 200 families are enrolled in the pilot. Many participants have reported improved housing and working circumstances.

Participant Stipends Project Total

• 178 women and 22 men are enrolled. Average household income: \$1,388.26 participants identified as being unhoused.



### Funding Area

**FY23** 

2,400,000

2,400,000



1,200,000

1,200,000

### **Clean Corps – FY24** Department of Planning

 $\bullet \bullet \bullet \bullet \bullet$ 

- Expenditures as of March 31, 2023: \$5,464,429
- The partnership between grantees and MOED has provided workforce support for workers and families
- Clean-up work will result in a significant decrease of code enforcement complaints for violations such as junk, trash, and debris and tall, grass, and weeds
- 44 employees hired across the 16 neighborhood organizations

#### Fur

Administratio Clean Corps Workforce Su **Project Total** 

nding Area	FY23	FY24
on	965,391	1,042,989
	4,215,750	4,599,000
upports	203,259	221,737
	5,384,400	5,863,726



### **Food Insecurity – FY24** Department of Planning

- Expenditures as of March 31, 2023: \$901,088
- BIPOC Local Food Production Contract approved with Farm Alliance of Baltimore, Inc.
- Farmers Markets Incentives Contract approved with Farms and Food Access for a Resilient Maryland Foundation Inc.
- Online SNAP Technology platform for incentives in final stages of development with 3 contracts approved with vendors
- Produce Boxes 32 sites have received approximately 1.6 million lbs. of produce boxes for residents in food deserts
- Produce Rx Contract approved with MedStar Harbor Hospital to provide medically tailored meals for Baltimore residents

#### Fun

BIPOC Food Su Farmers Marke Food Distributi Food Insecurity Online SNAP Prescription In **Project Total** 

FY23	FY24
726,000	444,500
150,000	150,000
1,528,800	1,528,800
140,000	140,000
1,270,400	1,554,800
150,000	150,000
3,965,200	3,968,100
	726,000 150,000 1,528,800 140,000 1,270,400 150,000



### Homeless Services – FY24 **Mayor's Office of Homeless Services**

• Expenditures as of March 31, 2023: \$190,880

- Programs focus on creating new affordable housing, bringing existing units into the pipeline, rapid rehousing, shelter diversion, and shelter acquisition
- 4 out of 5 Interagency Agreements are in place with MOHS

#### Fur

Shelter Demo Housing Navi Flex Fund Housing Acce Assistance Project Total

- 2 programs have launched and 2 will launch in FY24
- There has been extensive collaboration with DHCD to plan the Housing Accelerator Fund and align it with HOME ARP funds, a different federal grant

nding Area	FY23	FY24
obilization	3,450,445	1,752,730
igation	2,024,581	2,042,181
	673,959	869,896
elerator & Shelter	0	0
	6,148,985	4,664,807



### **Performance Management - FY24** Office of Performance and Innovation

• Expenditures as of March 31, 2023: \$90,394

 Onboarded 3 staff members to develop multi-agency coordination for project

### Performance Mana Project Total

Funding

- Conducted working sessions to identify and initiate templates to build agency specific performance measures
- Working with 16 city agencies in performance planning drafting and finalizing process



Area	FY23	FY24
agement Team	348,919	388,919
	348,919	388,919

### Arts and Cultural Festival – FY24 Baltimore Office of Promotion and the Arts

• Expenditures as of March 31, 2023: \$250,000 (disbursed to organization)

• Actively working to engage MWBE service contractors to support Artscape through RFP's and direct contracts

#### Fu

Arts and Cult Project Total

• Developing program activities including planning and catering for Artscape VIP Party, multi-media services, print fabrication, sound production, and direct contracts for performing artists and commissioned visual artists

Inding Area	FY23	FY24
tural Festival	500,000	0
	500,000	0



# Affordable and Vacant Housing – FY24

**Department of Housing and Community Development and Partner Agencies** 

- Expenditures as of March 31, 2023: \$1,554,927.
- 120 vacant acquisitions in progress and 37 emergency vacant demolitions on schedule for the Impact Investment Areas Neighborhood Relief Fund
- Groundbreaking for Phase 2 of Uplands Redevelopment took place this spring; 22% of infrastructure completed
- Approximately 22 renters/homeowners in queue with completed work scopes with the ARPA allocation

### Fundi

Blight Eliminatio Capital Investme Resident Protec Project Total



ing Area	FY23	FY24
on	15,221,876	4,398,688
ent	30,712,378	3,428,327
ction	0	0
	45,934,254	7,827,015



### Nonprofit Investments – FY24 Various Organizations

• Expenditures as of March 31, 2023: \$12,775,604 (disbursed to organizations)

- Funding was awarded to 45 nonprofits totaling \$43.4 million for projects that align with the Mayor's Action Plan Pillars:
  - \$20.8 million to 13 nonprofits for the creation of affordable housing and other housing services
  - \$9.8 million to 15 nonprofits for education, afterschool Programming, youth Enrichment, and workforce development
  - \$5.8 million to 7 nonprofits for public space and park projects
  - \$4.1 million to 4 nonprofits for small business assistance and nonprofit relief
  - \$1.5 million to 3 nonprofits for food assistance
  - \$1.5 million to 3 nonprofits for health services and violence prevention

Funding	Area
---------	------

**FY 23** 



Nonprofits

### 16,340,716 21,295,340



### Immigrant Services – FY24 Mayor's Office of Immigrant Affairs

- Expenditures as of March 31, 2023: \$1,493,106 (disbursed to fiscal agent)
- All funds are being subgranted to the Baltimore Civic Fund.
- Baltimore New Americans Access Coalition (BNAAC)
  - Agreements have been executed with 7 partner organizations, including BCF.
  - Partners have started enrolling family participants for benefits navigation, and legal referrals.
- Language Access

- Project manager has been onboarded.
- Beginning outreach to agencies for ARPA communications, resources, and documents for translation.

BNAAC Languag

Funding Area	FY23	FY24
	1,500,895	1,868,921
ge Access	158,350	168,885
Total	1,659,245	2,037,806



### **Library HVAC Upgrades – FY24** Department of General Services

• Expenditures as of March 31, 2023: \$0

- DGS will utilize \$4.25 million to make capital improvements to HVAC systems at City libraries to meet the CDC-recommended ventilation standards and address repair issues.
- Library locations will be selected based on various criteria, including system condition, equity considerations, number of library users, and energy usage of existing equipment.
- DGS is currently waiting for contractors to provide bids by June 8, 2023.

### Funding

HVAC Repair & Re **Project Total** 

g Area	FY 23	FY 24	
eplacement	2,126,230	2,123,770	
	2,126,230	2,123,770	



### **BPD Fleet – FY24** Department of General Services

- Expenditures as of March 31, 2023: \$0
- The Department of General Services will use the funding to purchase 100 hybrid vehicles for the Baltimore Police Department (BPD)

Fu	IN

BPD Fleet Project Total

 100 hybrid vehicles have been ordered for the Baltimore Police
 Department. DGS is awaiting the delivery of the vehicles. Funds will be expended at time of delivery.



ding Area	FY23	FY24
	6,450,000	0
	6,450,000	0

### **Project Evaluation — FY24** University of Baltimore and Morgan State University

• Expenditures as of March 31, 2023: \$205,774

- UB and MSU prepared multiple analyses to assist the Administration with funding decisions
- UB is helping to identify ARPA projects for program evaluation to help inform what programs and services should continue post-ARPA
- UB assisted in reporting to Treasury through documenting the City's use of evidence-based interventions
- UB is collaborating with the Recovery Office to develop and release ARPA Impact Indicators

Fund Project Evalu Project Total

ding Area	FY 23	FY 24
uation	134,506	0
	134,506	0



### **Baltimore Digital—FY24** Office of the Chief Data Officer

#### • • • • •

- Expenditures as of March 31, 2023: \$37,152
- Team of 4 is fully staffed as of March 2023
- Supporting the redesign of the City of Baltimore website
- Leading a project to digitize the Special Events permitting process
- Identifying use cases alongside City agencies with a focus on modernizing processes that are public-facing – e.g., Office of Emergency Management and communication with seniors

#### Fundin

Civic Design Tear Technology & Cor Training & Profes **Project Total** 

ng Area	FY23	FY24
m	466,008	618,336
onsulting	127,320	120,000
ssional Dev.	10,000	10,000
	603,328	748,336



## **Budget Stabilization Programming – FY24**

- Expenditures as of March 31, 2023: \$173,262
- The full \$80M allocation for Budget Stabilization has been programmed
- The majority of funding will address capital needs and City services
- Details about each project will be available upon budget finalization and agreement execution

Fu

Capital Project Department of Arts, Culture, a **BCIT Laptop R** Park Heights I **Public Markets ARPA** Adminis **General Fund Fiscal Officers** 

**Project Total** 



Commitment
40,000,000
15,000,000
7,302,866
5,600,000
3,000,000
3,000,000
2,000,000
2,745,000
1,352,134
80,000,000



### **Capital Projects** DGS and DOT

• Expenditures as of March 31, 2023: \$0

- \$12.9M is allocated to the Department of General Services
  - City Building Improvements include the replacement of the City Hall roof and renovation of the Northwest Community Action Center

City Building Improvem Hamilton Library HVAC Herring Run Library HV ADA Projects Sidewalk Reconstruction Street Resurfacing **Total** 

- \$27.1M is allocated to the Department of Transportation
- Readiness and ability to complete projects by the statutory deadlines are critical factors when selecting projects

						_
Projec	t		Amo	ount		
ments					9,350,000	)
C Replacement	\$12.9M	to	DGS -	$\leq$	1,750,000	
C Replacement VAC Replacement					1,800,000	
					5,935,000	
ion Repair	\$27.1M	to	DOT -	$\prec$	1,165,000	
					0,000,000	
				4	0,000,000	)
		-				



## Fully Expended Grants Multiple Organizations

<ul> <li>Lexington Market</li> <li>Funds fully disbursed to organization: \$4,917,957</li> </ul>	Economic • All fund by 4 of
<ul> <li>45 occupied stalls in Lexington Market</li> </ul>	
<ul> <li>Approximately \$3 million in total merchant revenue as of March 31, 2023</li> </ul>	0 ( 0
<ul> <li>85% Black, Minority and Women Owned</li> </ul>	ć

 85% Black, Minority and Women Owned Businesses (23 Minority-Owned businesses, 12 Women-Owned businesses)

#### Vaccine Incentives for City Employees

• All funds were spent in FY22: \$10,444,760

#### nic Recovery Fund

ands disbursed and fully expended of 5 fiscal agents in FY23: Baltimore Civic Fund - \$8.3M Visit Baltimore - \$2.5M The Family League of Baltimore City - \$2M

- Baltimore Office of Promotion
- and the Arts \$500k



## **Risk Assessment Framework**

 $\bullet \quad \bullet \quad \bullet \quad \bullet \quad \bullet$ 

- Risk assessment are **required** for federal grants: 2 CFR 200.206
- Risk levels were based on program complexity, grant management experience, award size, program administration, single audit findings and internal controls
- Risk levels are assigned at the organization level. If an organization with multiple projects has at least one project deemed medium/high risk, then monitoring is conducted at the medium/high risk to streamline communication and monitoring efforts
- Risk levels will be reviewed and adjusted, as needed, periodically.

Risk levels as of December 2022:

- 43 entities are categorized as low-risk
- 24 entities are categorized as medium/high risk



## Visit arp.baltimorecity.gov

